

Fluid Mechanics of Droplet Spreading of Chitosan/PVA-Based Spray Coating Solution on Banana Peels with Different Wettability

Endarto Yudo Wardhono, Nufus Kanani, Mekro Permana Pinem, Dwinanto Sukamto, Yenny Meliana, Khashayar Saleh, Erwann Guénin

▶ To cite this version:

Endarto Yudo Wardhono, Nufus Kanani, Mekro Permana Pinem, Dwinanto Sukamto, Yenny Meliana, et al.. Fluid Mechanics of Droplet Spreading of Chitosan/PVA-Based Spray Coating Solution on Banana Peels with Different Wettability. Polymers, 2023, 15 (21), pp.4277. 10.3390/polym15214277. hal-04380124

HAL Id: hal-04380124 https://utc.hal.science/hal-04380124v1

Submitted on 9 Jan 2024

HAL is a multi-disciplinary open access archive for the deposit and dissemination of scientific research documents, whether they are published or not. The documents may come from teaching and research institutions in France or abroad, or from public or private research centers.

L'archive ouverte pluridisciplinaire **HAL**, est destinée au dépôt et à la diffusion de documents scientifiques de niveau recherche, publiés ou non, émanant des établissements d'enseignement et de recherche français ou étrangers, des laboratoires publics ou privés.



MDPI

Article

Fluid Mechanics of Droplet Spreading of Chitosan/PVA-Based Spray Coating Solution on Banana Peels with Different Wettability

Endarto Yudo Wardhono ^{1,*}, Nufus Kanani ¹, Mekro Permana Pinem ², Dwinanto Sukamto ², Yenny Meliana ³, Khashayar Saleh ⁴ and Erwann Guénin ⁴

- Chemical Engineering, University of Sultan Ageng Tirtayasa, Cilegon 42435, Indonesia; nufus.kanani@untirta.ac.id
- Mechanical Engineering, University of Sultan Ageng Tirtayasa, Cilegon 42435, Indonesia; mekro_pinem@untirta.ac.id (M.P.P.); dwinanto@untirta.ac.id (D.S.)
- Research Center for Chemistry, National Research and Innovation Agency, BRIN, Kawasan Puspiptek, Serpong, South Tangerang 15314, Banten, Indonesia; yenn005@brin.go.id
- ⁴ Université de Technologie de Compiègne, ESCOM, TIMR (Integrated Transformations of Renewable Matter), Centre de Recherche Royallieu, CS 60 319, 60 203 Compiègne CEDEX, France; khashayar.saleh@utc.fr (K.S.); erwann.guenin@utc.fr (E.G.)
- * Correspondence: endarto.wardhono@untirta.ac.id

Abstract: The spreading behavior of a coating solution is an important factor in determining the effectiveness of spraying applications. It determines how evenly the droplets spread on the substrate surface and how quickly they form a uniform film. Fluid mechanics principles govern it, including surface tension, viscosity, and the interaction between the liquid and the solid surface. In our previous work, chitosan (CS) film properties were successfully modified by blending with polyvinyl alcohol (PVA). It was shown that the mechanical strength of the composite film was significantly improved compared to the virgin CS. Here we propose to study the spreading behavior of CS/PVA solution on fresh bananas. The events upon droplet impact were captured using a high-speed camera, allowing the identification of outcomes as a function of velocity at different surface wettabilities (wetting and non-wetting) on the banana peels. The mathematical model to predict the maximum spreading factor, β_{max} , was governed by scaling law analysis using fitting experimental data to identify patterns, trends, and relationships between β_{max} and the independent variables, Weber (We) numbers, and Reynolds (Re) numbers. The results indicate that liquid viscosity and surface properties affect the droplet's impact and spreading behavior. The Ohnesorge (Oh) numbers significantly influenced the spreading dynamics, while the banana's surface wettability minimally influenced spreading. The prediction model reasonably agrees with all the data in the literature since the $R^2 = 0.958$ is a powerful goodnessof-fit indicator for predicting the spreading factor. It scaled with $\beta_{max} = a + 0.04 (We.Re)^{1/3}$, where the "a" constants depend on Oh numbers.

Keywords: CS/PVA solution; banana peels; spreading behavior; β_{max} ; scaling law analysis

check for updates

Citation: Wardhono, E.Y.; Kanani, N.; Pinem, M.P.; Sukamto, D.; Meliana, Y.; Saleh, K.; Guénin, E. Fluid Mechanics of Droplet Spreading of Chitosan/PVA-Based Spray Coating Solution on Banana Peels with Different Wettability. *Polymers* 2023, 15, 4277. https://doi.org/10.3390/polym15214277

Academic Editor: Cristina Cazan

Received: 2 October 2023 Revised: 25 October 2023 Accepted: 27 October 2023 Published: 31 October 2023



Copyright: © 2023 by the authors. Licensee MDPI, Basel, Switzerland. This article is an open access article distributed under the terms and conditions of the Creative Commons Attribution (CC BY) license (https://creativecommons.org/licenses/by/4.0/).

1. Introduction

In recent years, developing bio films and coatings that protect fresh foods while maintaining their quality has been a crucial area of research and innovation. In this regard, bio-based polymers are an excellent solution to the challenges posed by synthetic polymers [1], and they can be derived from renewable resources such as plant-based feed stocks, agricultural waste, or algae [2]. Chitosan (CS) is a versatile biopolymer [3,4] that can be potentially applied as a preservative coating because it has an excellent film-forming ability [5]. Nevertheless, poor mechanical and gas barrier properties restrict its potential for widespread use. Blending CS with biodegradable synthetic polymers is one method to modify its characteristics and enhance flexibility [6]. To fully understand and harness its

Polymers **2023**, 15, 4277 2 of 13

potential as a coating material, delving into the fluid mechanics and rheological properties of the chitosan-based solution is important.

Fluid mechanics plays a vital role in food engineering, especially when understanding or manipulating the characteristics of liquid droplets in processes involving spraying for coating applications [6]. Spray technology is widely used for various purposes, such as coating foods with flavorings, colorings, preservatives, or protective films. It allows for a controlled distribution of substances onto the food surface and provides a desired functional layer [7]. A spray is a dynamic collection of liquid droplets dispersed in a gas medium, usually created by fragmenting bulk liquid into smaller droplets [8]. Different devices can produce the spray, such as pressure nozzles, ultrasonic atomizers, or air across a liquid's surface. The resulting droplet size and spray pattern can impact process efficiency, which is controlled by the microscopic properties of a single droplet [9]. Spreading, rebounding, splashing, and penetration are physical phenomena that might occur as a droplet of liquid impinges on a solid surface, depending on the fluid properties, impact conditions, wettability, and roughness of a surface [10]. The Weber (We) number We (inertia or surface tension forces), Ohnesorge (Oh) number (viscous forces and surface tension forces), and Reynolds (Re) number Re (inertia or viscous forces) are dimensionless parameters used to quantify different aspects of these phenomena [11].

The efficiency of the coating, particularly in terms of film thickness and barrier qualities, is greatly influenced by the spreading behavior of the liquid coating, which determines how evenly it spreads on the substrate surface and how quickly it forms a uniform film. In fresh food products, cuticle and epicuticular waxes act as a substantial barrier to wetting on the solid surface, causing droplets to bead up, bounce, or partially splash rather than spreading out and wetting the surface [12]. These may reduce the efficacy of the coating and render spray applications ineffective. Thus, controlling the surface characteristics to get uniform and continuous coating is important since it affects the surface's ability to repel or absorb liquid. Several forces come into play, in which the competition between spreading and viscous forces is crucial in determining droplet dynamics [13]. Spreading is driven by the force that arises from the droplet's attempt to minimize its surface energy and causes the droplet to flatten and increase its contact area with the solid surface. On the other hand, viscous forces oppose the spreading process, which tends to maintain the droplet's structure and resist deformation [14]. If the spreading force is strong enough, the droplet will spread out, creating a thin film on the solid surface. The larger viscous forces might prevent the droplet from spreading completely. In this case, the droplet may keep a more spherical form, with a restricted contact area with the surface. The balance between the spreading and viscous forces determines the droplet's final form and behavior. By controlling these forces, the processes involving droplet deposition, wetting, and coating may be manipulated [15]. However, it is important to note that other factors, such as surface roughness, gravity, and external flows, can also influence droplet dynamics.

The idea behind this work is to investigate the spreading behavior of a CS/PVA solution on the surface coating of an organic substrate (lady finger bananas) with different wettability in order to compare the adherence of the formulation to the fruit if the surface is adequately washed. Bananas are a highly perishable fruit, and improper handling after harvest can result in rapid deterioration, loss of quality, and reduced shelf life. Postharvest management techniques like coating can enhance shelf life by creating a protective barrier around the product [16]. Spray coating of fresh food requires a combination of technical knowledge, careful planning, and adherence to the products that ensures they are coated effectively while maintaining their quality and safety. Upon impact, cuticle and epicuticular waxes act as a substantial barrier to wetting on fruit peels, causing droplets to bead up, bounce, or partially splash rather than spreading out and wetting the surface [12].

In our previous work, we studied CS/polyvinyl alcohol (PVA) composite films fabricated using the solution casting technique with enhanced properties [17]. Here, to study the fluid mechanics of liquid droplet impacts on two banana surfaces, the evolution of the spreading droplets was observed as a function of the impact velocity and the wettability

Polymers **2023**, 15, 4277 3 of 13

of the banana peels. The surface's wettability was controlled by washing or not washing the fruit with tap water. The velocity of the droplets was estimated by measuring the distance between the needle tip and the peels. The viscosity and surface tension effects were determined by comparing the liquid droplet properties of the CS/PVA coating solution and water as a reference. A mathematical model is proposed by fitting experimental data regarding the spreading factor, which involves finding a statistical relationship that describes the data accurately.

2. Materials and Methods

2.1. Plant Substrates

Lady finger bananas were collected from a local market (Cilegon, Indonesia) and kept in a refrigerator at 15 °C before use. Prior to testing, the fruits were left at room temperature and washed or not washed with running tap water. The samples were peeled and divided into two treatments: unwashed (non-wetting) and washed (wetting surface). The peels were subsequently trimmed into a 4 cm \times 4 cm rectangle and adhered to a nine cm diameter Petri dish.

2.2. Liquid Droplets

The coating solution for liquid droplets consisted of CS/PVA blends and deionized water (referred to as water). The methodology for preparing the CS/PVA solution has been described in our prior research [17], in which CS solution (1% w/v in 0.1 M of acetic acid) was mixed with PVA at the optimum ratio of CS/PVA (75/25) together with glycerol 10% w/w and succinic acid 5% w/w in a dry-basis CS/PVA blend.

2.3. Impact Measurement

The experimental setup of the impact measurement is described in detail in our prior work [18], and the outline sketch of the experiment is shown in a diagram in Figure 1.

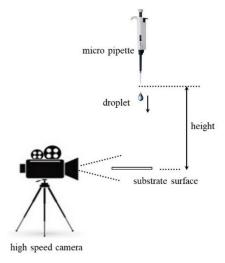


Figure 1. Experimental setup of impact measurement.

Experiments were conducted at various vertical velocities. A droplet was generated by pushing liquid through a micropipette, and it was released from a predetermined vertical height, in which the velocity of the droplet (v_0) was determined by measuring the distance (h) between the tip and the substrate surface, $v_0 = \sqrt{2gh}$. The droplet-impacting process was recorded using a high-speed camera. The acquisition rate was set to 2000 frames per second (fps), and the shutter speed was adjusted to 1/2000 s.

2.4. Impact Measurement

Liquid density at room temperature was measured using the pycnometric method using American Society for Testing and Materials (ASTM D854) [19]. Surface tension of the

Polymers **2023**, 15, 4277 4 of 13

samples was evaluated at room temperature using a Kruss tensiometer and a Wilhelmy plate (KRUSS GmbH, Hamburg, Germany). The viscosity measurements of the liquid solution were conducted at 25 °C with a Physica MCR 301 rheometer (Anton Par GmbH, Graz, Austria), using concentric cylinder measuring system according to DIN 53019. The surface structure of the banana peel was observed using a VHX-5000 digital microscope (Olympus, Tokyo, Japan). The wettability of the organic substrate was evaluated via the contact angle measurement using a Drop shape Analyzer (DSA 100; KRUSS GmbH, Hamburg, Germany). ImageJ software NIH or equivalent was used to measure the droplet data, including initial diameter (D_0), droplet spreading diameter D(t), maximum diameter (D_{max}), and droplet height (D_0).

3. Results and Discussion

3.1. Substrate Properties

The surface properties of the substrates were characterized using image processing techniques to observe the roughness and irregularities on a surface, while the wettability was determined by measuring mean contact angles and calculating Gibbs Adsorption Energy. A visual comparison of the two banana peels is illustrated in Figure 2.




Figure 2. Surface morphology ($2000 \times$ magnification) of the banana peels: (a) unwashed (non-wetting); (b) washed (wetting) surfaces.

The images reveal that the unwashed texture of the banana's peel is smoother than the washed one. It exhibits a thin layer covering the surface, and some fractures and wrinkled structures were observed in the fruit that had been washed. The sessile drop method was used to determine the mean contact angle (CA), and the measurements were carried out three times for each sample to ensure reproducibility. The Gibbs adsorption energy (ΔG_{ads}) was calculated using the contact angle data and the Young–Laplace equation [20]. The results are presented in Table 1.

Table 1. Wettability determination on the banana surface for the two liquids.

| | | Banana | Peels | | |
|--------|----------------|--------------|------------------|--------------|--|
| Liquid | Washed | d Surface | Unwashed Surface | | |
| | CA (°) | ΔG (kJ/mole) | CA (°) | ΔG (kJ/mole) | |
| Water | 81.4 ± 1.8 | -0.21 | 108.1 ± 2.1 | 0.44 | |
| CS/PVA | 63.8 ± 2.5 | -0.64 | 98.4 ± 2.4 | 0.23 | |

Polymers **2023**, 15, 4277 5 of 13

Liquid water and CS/PVA demonstrate wetting behavior on the washed banana peel. CS/PVA exhibits better wettability with CA~63.8° than water CA~81.4°. Furthermore, both liquids display non-wetting characteristics on unwashed peel, where water has a higher contact angle with CA~108.1° than CS/PVA CA~98.4°. The same results are shown with ΔG_{ads} calculation, representing a thermodynamic quantity of molecule adsorption on the solid surface. Water has higher energies on both surfaces, -0.21 and 0.44 kJ/mole, compared to CS/PVA, which is -0.64 and 0.23 kJ/mole, respectively, for the washed and unwashed surfaces. A higher ΔG_{ads} might decrease the contact angle, suggesting that the liquid is better at wetting the surface due to stronger interactions with the surface molecules. On the other hand, for some systems, a higher ΔG_{ads} might increase the contact angle, indicating reduced wettability due to a higher degree of surface coverage by the adsorbed molecules onto a solid [21].

3.2. Droplet Properties and Impact Conditions

Physicochemical properties (density, ρ ; viscosity, μ ; and surface tension, σ) and the impact conditions (diameter, D_0 and height, h) are listed in Table 2. Using water as the reference, the density of both liquids is quite similar, and the surface tension of CS/PVA is lower than water. The apparent viscosity of CS/PVA solution is approximately 12 times higher than water, which exhibits a shear-thinning (pseudo-plastic) flow behavior.

 Table 2. Liquid properties at room temperature and droplet impact conditions.

| Liquids | ρ | μ | σ | D _o | h | - Oh- μ | $\rho D_0 v_0^2$ |
|-----------------|-------------------|---------------|----------------|------------------------------------|--------------|--|-----------------------------------|
| Liquius | g/cm ³ | cps | mN/m | mm | cm | $- Oh = \frac{\mu}{\sqrt{\rho v D_0}}$ | $W_e = \frac{1 - \sigma}{\sigma}$ |
| Water CS/PVA | 0.998 1.125 | 1.00 12.25 | 72.00 51.62 | 3.00 ± 0.05 2.85 ± 0.05 | 5–45 5–45 | 0.002 0.030 | 40–400 60–600 |

It is characteristic of a non-Newtonian fluid for the viscosity to decrease with increased shear rate. At the same time, the water has a constant viscosity independent of the applied shear rate characteristic of a Newtonian fluid (see Figure 3a,b).

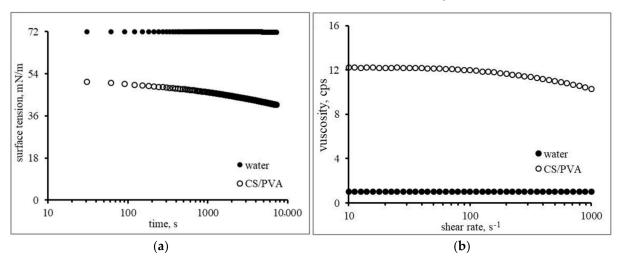


Figure 3. Liquid properties: (a) surface tension; (b) and viscosity at room temperature.

For the impact parameters, the mean initial droplet diameter is $D_0 = 3.00$ mm for liquid water and $D_0 = 2.85$ mm for CS/PVA solution. Experiments were conducted at various heights ranging from 5 to 45 cm, with an impact velocity of $1 < v_0 < 3$ m/s. The impact dynamics characteristics acquired are Oh = 0.002 (40 < We < 400) for water and Oh = 0.030 (60 < We < 600) for CS/PVA. Both liquid droplets show a low Oh number (Oh < 1), indicating that viscous forces dominate, and surface tension effects are less significant [22].

Polymers **2023**, 15, 4277 6 of 13

The maximum We number for all tests is 600, which means that the impact is sufficiently low not to induce splashing [23].

3.3. Spreading Behavior

3.3.1. Spreading on the Wetting Surface

The time series of droplet impacts and subsequent spreading stages on the wetting surface for both liquids with Oh = 0.002 and Oh = 0.030 are shown in Figure 4a.

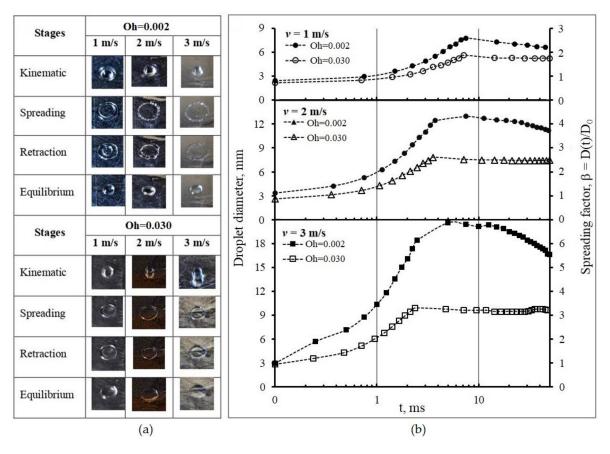


Figure 4. Evolution of droplet diameter at different impact velocities on the wetting surface: (a) images of spreading stages; (b) spreading pattern.

The impact characteristics at 1, 2, and 3 m/s were recorded by taking snapshots with the high-speed camera. Theoretically, there are four stages of the spreading following impact: kinematic, spreading, retraction, and equilibrium [24]. In general, all droplets are spherical in shape during the kinematic stage, represented by $\beta < 1$ [25]. Upon impact, the shape changes, resulting in a sudden halt in its vertical motion, causing the kinetic energy to be distributed across the liquid. The droplet continues to spread in the next stage. It spreads radially across the solid surface, driven by the remaining kinetic energy. The droplet shape becomes flatter, and its contact diameter on the surface increases and reaches maximum spreading $(1 < \beta < \beta_{max})$ [26]. As the maximum value is attained, the droplet cannot spread further. The droplets show a lamella, or a pancake form, surrounded by a periphery. Surface tension tries to minimize the surface area of the liquid droplet in the retraction stage, causing it to recoil, leading to a continuous reduction in droplet diameter and its movement back to the impact point [27]. Deposition occurs during this stage. The droplets stay in this form and reach an equilibrium stage. Figure 4b shows the spreading pattern for two substances at 1, 2, and 3 m/s. It is observed that the droplet with Oh = 0.002spreads faster than the droplet with Oh = 0.030 at all three impact speeds. The spreading behavior was significantly altered by the impact velocity, whereby D_{max} increased with

Polymers **2023**, 15, 4277 7 of 13

 v_0 , and the rate of receding decreased. The droplet with Oh = 0.002 reached its maximum value later than the one with Oh = 0.030, and these results are summarized in Table 3.

| | | v = 1 m/s | | | v = 2 m/s | | | v = 3 m/s | |
|----|----|------------|----------------------|----|------------|----------------------|----|------------|---------------|
| Oh | t | D_{max} | β_{max} | t | D_{max} | β_{max} | t | D_{max} | β_{max} |
| | ms | mm | - | ms | Mm | - | ms | mm | - |

7.50

3.56

12.96

7.81

5.00

2.38

4.32

2.74

20.61

9.89

6.87

3.47

Table 3. Maximum value of droplet spreading on the wetting surface.

2.60

1.97

The droplets with Oh = 0.030 have smaller D_{max} of 5.01, 7.81, and 9.89 mm than the droplets with Oh = 0.002, in which D_{max} are 7.80, 12.96, and 20.61 mm at each impact speed. It can be attributed to the higher viscosity of the liquid with Oh = 0.03. As a shear-thickening fluid, the liquid acts almost like a solid when subject to rapid deformation. In this case, kinetic energy dissipates quickly upon impact, almost instantaneously converting the energy into heat or becoming stored as potential energy within the fluid structure. Internal friction limits the spread of the droplet. On the other hand, the water droplet with lower viscosity will spread out more upon impact due to a lower energy dissipation rate [28].

3.3.2. Spreading on the Non-Wetting Surface

7.80

5.01

0.002

0.030

7.50

7.13

A visual observation of the spreading from both droplets on the non-wetting surface is presented in Figure 5a.

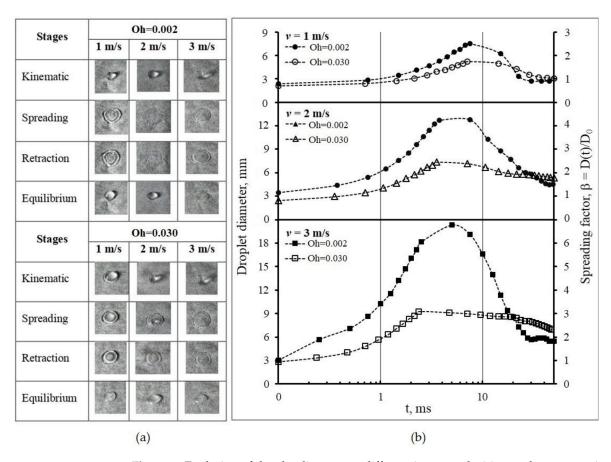


Figure 5. Evolution of droplet diameter at different impact velocities on the non-wetting surface: (a) images of spreading stages; (b) spreading pattern.

Polymers **2023**, 15, 4277 8 of 13

The captured images are at three impact speeds of 1, 2, and 3 m/s. All liquid droplets remain spherical at the kinematic stage. They rapidly create a thin film at the lower side while the upper side deforms into a semi-spherical form at the surface interface and no spreading lamella has been yet formed. Following the impact, the droplets expand radially, forming a flat film surrounded by a thick edge with maximum spreading. Subsequently, the edge undergoes contraction and thickening, ultimately merging with its inner boundary. The droplet with the lower Oh = 0.002 backs up to form a rounded shape, while the droplet with the higher Oh = 0.030 stays as a flat liquid layer. The droplets finally reach the equilibrium shape, with a diameter smaller than the D_{max} . Figure 5b displays the spreading pattern of liquid droplets at 1, 2, and 3 m/s speed impacts. The maximum value of the droplet spreading during the spreading stage is summarized in Table 4. The figure shows that the droplets spread, as a parabolic curve, up to 50 ms. For the droplets with the lower Oh number = 0.002, the β_{max} obtained are 2.51, 4.27, and 6.78 for each speed. With the increase of speed, the β becomes steeper, indicating faster spreading and higher contact line velocity, whereas until maximum spreading, the β_{max} for the droplets with the higher Oh = 0.030 are 1.82, 2.58, and 3.25, which tend to decrease constantly for all speed variations.

Table 4. Maximum value of droplet spreading at hydrophilic surface.

| | | v = 1 m/s | | | v = 2 m/s | | | v = 3 m/s | |
|-------|------|------------|---------------|------|------------|---------------|------|------------|---------------|
| Oh | t | D_{max} | β_{max} | t | D_{max} | β_{max} | t | D_{max} | β_{max} |
| | ms | mm | - | ms | mm | - | Ms | mm | - |
| 0.002 | 7.50 | 7.53 | 2.51 | 7.50 | 12.81 | 4.27 | 5.00 | 20.34 | 6.78 |
| 0.030 | 7.13 | 5.19 | 1.82 | 3.56 | 7.35 | 2.58 | 2.38 | 9.26 | 3.25 |

The spreading phenomena of liquid droplets on the non-wetting banana show the same characteristics as on the wetting surface. The velocity affects the spreading in the non-wetting surface, in which v_0 improved $D_{\rm max}$ and decreased the rate of receding significantly. The spreading times of the liquid droplets with Oh number = 0.030 are shorter (7.13, 3.56, and 2.38 ms) than the ones with Oh number = 0.002 (7.5, 7.5, and 5.0 ms) for each impact velocity. Shear-thinning non-Newtonian fluids of CS/PVA exhibit lower viscosity, leading to faster spreading on unwashed surfaces.

3.4. Maximum Spreading Factor

The maximum spreading factor, β_{max} , is a parameter used in the study of spreading phenomena, which represents the ratio of the largest lamella diameter, D_{max} , over the initial one, D_0 . It quantifies how much a liquid droplet spreads out when it impacts a solid surface, which generally implies better surface coverage efficiency and therefore decrease in material consumption and reduction of waste. In this work, the β_{max} in a particular range of We numbers, (40 < We < 400) for Oh = 0.002 and (60 < We < 600) for Oh = 0.030, on both hydrophilic and hydrophobic surfaces is presented in Figure 6. The β_{max} is represented as a logarithmic function of We.

For all test cases, β_{max} values are distributed as a straight-line pattern with increasing We, suggesting that inertial forces become more dominant than surface tension. Inertial forces represent the kinetic energy associated with the liquid's motion. On the other hand, surface tension is related to the cohesive forces at the liquid's interface. It is in accordance with previous studies showing that inertia regulates how a material spreads onto a surface [26,29]. A higher Weber number signifies increased kinetic energy, resulting in a more significant perturbation of the droplet, leading to more energetic spreading behavior [30]. A lower Oh = 0.002 shows a higher β_{max} . Increased viscosity leads to greater viscous friction forces in the near-wall boundary of the liquid layer. These prevent its spreading over the particle surface [31]. Two different banana surfaces have been examined, and the β_{max} data for these surfaces are nearly identical or very similar, showing that wettability minimally influences maximum spreading.

Polymers **2023**, 15, 4277 9 of 13

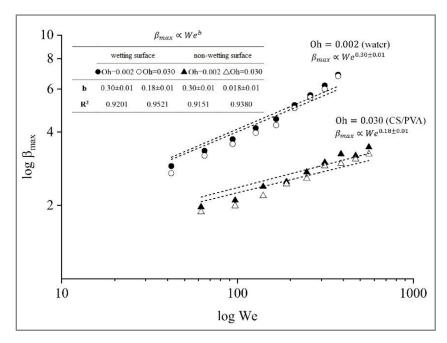


Figure 6. Maximum spreading factor, β_{max} , as a function of We number on different surfaces.

The prediction model obtained results that were in good agreement with the experimental results $\beta_{max} \propto We^b$ proposed by Clanet et al. [32], which predicted the maximum spreading for impacts on super-hydrophobic materials with a static contact angle over 150° by optimizing both surfaces, namely $\beta_{max} \propto We^{0.30\pm0.01}$ for Oh = 0.002 and $\beta_{max} \propto We^{0.18\pm0.01}$ for Oh = 0.030. To clarify the difference between the two exponents, the relationship β_{max} is dependent on the surface tension and viscosity characteristics.

3.5. Mathematical Model of Spreading

Generally, the three primary methods for predicting the β_{max} are scaling law analysis, the energy balance approach, and numerical simulation. These models are suitable for understanding the underlying physics phenomena in the spray process. They help to design process parameters to achieve desired coating thickness, distribution, and coverage. The scaling law describes how specific properties or behaviors change as a function of size or scale. It can be classified into two main categories based on the variables they use to express β_{max} : (1) Allometric Scaling Models, to express β_{max} as a power-law function of size or scale of the system, such as We, Re, and θ , where the variable θ represents either the equilibrium contact angle or the advancing contact angle, with the latter having the potential to be dynamic or static, (2) and Isometric Scaling Models, to express β_{max} as a linear function of size, without any power-law exponent [33]. Several empirical investigations have been conducted to elucidate the dynamics of spreading phenomena [11,13,34–37]. Different models have been proposed for the prediction of β_{max} . Scheller et al. [38] proposed an equation considering the correlation between the maximum spreading diameter with both Re and Oh that included two empirical coefficients, A and α . Tang et al. [26] conducted empirical investigations to determine various coefficients for five distinct surface values using the same parameters of scaling law. A similar method was utilized by Sen et al. [39] to empirically simulate the β_{max} of biofuel droplets on a stainless steel substrate. At the same time, Roisman et al. [40] proposed a semi-empirical equation that approximates the Navier–Stokes equations. This study presents a mathematical model for predicting the β max at different Oh numbers on an organic surface using scaling law analysis. The model developed is based on the correlations found in experimental data. Figure 7 shows a non-linear regression model to fit the data into the power-law correlation. The obtained models are well fitted using correlating experimental results as a function of We and Re

Polymers 2023, 15, 4277 10 of 13

numbers. The fitting parameters and statistical factors, R-squared (R²) at different Oh numbers, are indicated in Table 5.

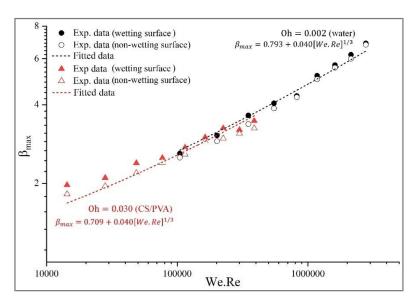


Figure 7. Reliability of model prediction for β_{max} on different wettabilities of the banana surface.

Table 5. Fitting parameters of the β_{max} on the solid surface.

| 01 | | Fitting Parameters | | | | |
|-------|-------|--------------------|-----|----------------|--|--|
| Oh | a | b | с | R ² | | |
| 0.002 | 0.793 | 0.040 | 1/3 | 0.9623 | | |
| 0.030 | 0.709 | 0.040 | 1/3 | 0.9539 | | |

A comparison between previous published β_{max} data on difference surfaces and our empirical model is shown in Figure 8. The data were collected from Scheller et al. (1995) [38], Roisman et al. (2009) [40], Andrade et al. (2012) [41], Sen et al. (2014) [39], and Tang et al. (2017) [26]. The statistical values of each model are displayed in Table 6.

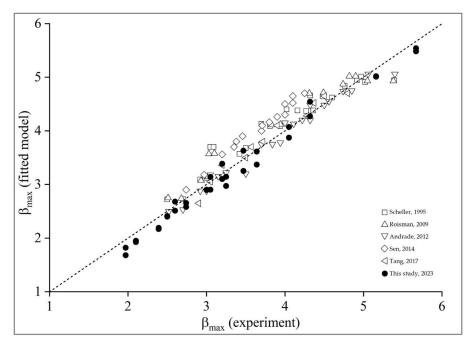


Figure 8. Comparison of model predictions and experimental data of β_{max} [26,38–41].

Polymers **2023**, 15, 4277 11 of 13

| Literature | Fitted Model | \mathbb{R}^2 |
|---------------------|--|----------------|
| Scheller, 1995 [38] | $\beta_{\text{max}} = 0.61 \left(\text{Re}^2 \text{Oh} \right)^{0.166}$ | 0.941 |
| Roisman, 2009 [40] | $eta_{max} = 0.87 Re^{0.2} - 0.4 \left(Re^{0.4} / \sqrt{We} \right) \ eta_{max} = 1.28 + 0.071 We^{0.25} Re^{0.25}$ | 0.933 |
| Andrade, 2012 [41] | $\beta_{\text{max}} = 1.28 + 0.071 \text{We}^{0.25} \text{Re}^{0.25}$ | 0.972 |
| Sen, 2014 [39] | $\beta_{\text{max}} = 1.73 \text{We}^{0.14}$ | 0.900 |
| Tang, 2017 [26] | $\beta_{\text{max}} = a(\text{We/Oh})^{\text{b}}$, a & b depend on roughness | 0.966 |
| This study, 2023 | $\beta_{max} = a + 0.04 (We.Re)^{1/3}$, "a" depend on Oh | 0.954 |

Table 6. Statistical values of the different models.

The best-fit model found by fitting experimental data is suggested: For lower Oh (0.002):

$$\beta_{\text{max}} = 0.793 + 0.04 (\text{We.Re})^{1/3} \tag{1}$$

For higher Oh (0.030):

$$\beta_{\text{max}} = 0.709 + 0.04 (\text{We.Re})^{1/3}$$
 (2)

The prediction model reasonably agrees with all the data in the literature. R-squared is greater than 0.958, a powerful goodness-of-fit indicator for predicting the maximum spreading factor. It scaled with $\beta_{max}=a+0.04(We.Re)^{1/3}$, where the constants "a" depend on Oh numbers.

4. Conclusions

This work studied the droplet spreading behavior of liquid CS/PVA blends and water as a reference on fresh banana surfaces with different surface wettabilities. The Oh number of liquid droplets (0.002 for water and 0.030 for CS/PVA) is less than 1, indicating that viscous forces dominate, and surface tension effects are less significant. The We number for all tests is up to 600, meaning that the impact is sufficiently low not to allow splashing. The liquid viscosity and surface properties affect the droplets' impact behavior. Upon impact, water and CS/PVA droplets spread radially outwards on wetting surfaces, form a lamella surrounded by a periphery, and reach a maximum diameter. The surface tension causes the droplets to recoil, reduce the diameter, return to the impact point, stay in this form, and reach equilibrium. On the non-wetting surface, both liquids expand as a flat film surrounded by a thick edge and get the maximum spreading. Subsequently, the edge undergoes contraction and thickening, ultimately merging with its inner boundary. The water droplet backs up to form a rounded shape, while CS/PVA stays as a flat liquid layer. The droplets finally reach an equilibrium shape with a smaller diameter than the D_{max} . The spreading factor β , which is a function of impact velocity, demonstrates the primary role of surface tension and viscosity. The Oh numbers significantly influence the spreading dynamics. The β_{max} data for two different banana surfaces are nearly identical or very similar, indicating the banana's surface wettability minimally influences the maximum spreading. The prediction model reasonably agrees with all the data from the literature, since $R^2 = 0.958$ is a powerful goodness-of-fit indicator for predicting the maximum spreading factor. It scaled with $\beta_{max} = a + 0.04 (We.Re)^{1/3}$, where the constants "a" depend on Oh numbers.

Author Contributions: E.Y.W. organized and wrote the manuscripts, proposed the subject of the review to all the other authors; N.K. and M.P.P. organized materials and methods sections; D.S. and Y.M. prepared the figures, tables and organized references; K.S. took care about results and discussions; E.G. wrote the abstract, the conclusions and supervised all the work and Finally, all the authors contributed equally to the general organization of the manuscript and its revision, with

Polymers 2023, 15, 4277 12 of 13

helpful suggestions about the content and the style of the text. All authors have read and agreed to the published version of the manuscript.

Funding: This work is fully funded by KEMENTERIAN PENDIDIKAN, KEBUDAYAAN, RISET, DAN TEKNOLOGI, REPUBLIK INDONESIA—DIREKTORAT JENDERAL PENDIDIKAN TINGGI, RISET, DAN TEKNOLOGI, with the contract number: 060/E5/PG.02.00.PL/2023. The authors thank Universitas Sultan Agung Tirtayasa (UNTIRTA) within the framework with Integrated Transformations of Renewable Matter Laboratory (EA TIMR 4297 UTC-ESCOM), Université de Technologie de Compiègne. Special thanks to Setyo Hanandiko, the photographer. Thank you for your talent, passion, and skill.

Conflicts of Interest: The authors declare no conflict of interest. Moreover, the funding sponsors had no role in the design of the study; in the collection, analyses, or interpretation of data; in the writing of the manuscript, or in the decision to publish the results.

References

- 1. Petkoska, A.T.; Daniloski, D.; D'Cunha, N.M.; Naumovski, N.; Broach, A.T. Edible packaging: Sustainable solutions and novel trends in food packaging. *Food Res. Int.* **2021**, *140*, 109981. [CrossRef]
- 2. Perera, K.Y.; Jaiswal, A.K.; Jaiswal, S. Biopolymer-Based Sustainable Food Packaging Materials: Challenges, Solutions, and Applications. *Foods* **2023**, *12*, 2422. [CrossRef] [PubMed]
- 3. Atay, H.Y. Antibacterial Activity of Chitosan-Based Systems. In *Functional Chitosan*; Springer: Berlin/Heidelberg, Germany, 2019; pp. 457–489.
- 4. Merzendorfer, H.; Cohen, E. Chitin/chitosan: Versatile ecological, industrial, and biomedical applications. In *Extracellular Sugar-Based Biopolymers Matrices*; Springer: Berlin/Heidelberg, Germany, 2019; pp. 541–624.
- 5. Basumatary, K.; Daimary, P.; Das, S.K.; Thapa, M.; Singh, M.; Mukherjee, A.; Kumar, S. Lagerstroemia speciosa fruit-mediated synthesis of silver nanoparticles and its application as filler in agar based nanocomposite films for antimicrobial food packaging. *Food Packag. Shelf Life* **2018**, *17*, 99–106. [CrossRef]
- 6. Werner, S.R.; Jones, J.R.; Paterson, A.H.; Archer, R.H.; Pearce, D.L. Droplet impact and spreading: Droplet formulation effects. *Chem. Eng. Sci.* **2007**, *62*, 2336–2345. [CrossRef]
- 7. Kalantari, D.; Tropea, C. Phase Doppler measurements of spray impact onto rigid walls. Exp. Fluids 2007, 43, 285–296. [CrossRef]
- 8. Igor, M.; Aidin, A.; Kyle, M.B. Magnetic Resonance Imaging measurements of a water spray upstream and downstream of a spray nozzle exit orifice. *J. Magn. Reson.* **2016**, 266, 8–15.
- 9. Fansler, T.D.; Parrish, S.E. Spray measurement technology: A review. Meas. Sci. Technol. 2014, 26, 012002. [CrossRef]
- 10. Che, Z.; Matar, O.K. Impact of droplets on immiscible liquid films. Soft Matter 2018, 14, 1540–1551. [CrossRef]
- 11. Aksoy, Y.T.; Eneren, P.; Koos, E.; Vetrano, M.R. Spreading of a droplet impacting on a smooth flat surface: How liquid viscosity influences the maximum spreading time and spreading ratio. *Phys. Fluids* **2022**, *34*, 042106. [CrossRef]
- 12. Zhang, Y.; Zhang, G.; Han, F. The spreading and superspeading behavior of new glucosamide-based trisiloxane surfactants on hydrophobic foliage. *Colloids Surf. Physicochem. Eng. Asp.* **2006**, *276*, 100–106. [CrossRef]
- 13. Qin, M.; Tang, C.; Tong, S.; Zhang, P.; Huang, Z. On the role of liquid viscosity in affecting droplet spreading on a smooth solid surface. *Int. J. Multiph. Flow* **2019**, 117, 53–63. [CrossRef]
- 14. Bird, J.C.; Mandre, S.; Stone, H.A. Short-time dynamics of partial wetting. Phys. Rev. Lett. 2008, 100, 234501. [CrossRef] [PubMed]
- 15. Wang, X.; Chen, L.; Bonaccurso, E.; Venzmer, J. Dynamic wetting of hydrophobic polymers by aqueous surfactant and superspreader solutions. *Langmuir* **2013**, *29*, 14855–14864. [CrossRef] [PubMed]
- 16. Mohapatra, D.; Mishra, S.; Sutar, N. Banana post harvest practices: Current status and future prospects-A review. *Agric. Rev.* **2010**, *31*, 56–62.
- 17. Wardhono, E.Y.; Pinem, M.P.; Susilo, S.; Siom, B.J.; Sudrajad, A.; Pramono, A.; Meliana, Y.; Guénin, E. Modification of Physio-Mechanical Properties of Chitosan-Based Films via Physical Treatment Approach. *Polymers* **2022**, *14*, 5216. [CrossRef]
- 18. Pinem, M.P.; Wardhono, E.Y.; Clausse, D.; Saleh, K.; Guénin, E. Droplet behavior of chitosan film-forming solution on the solid surface. *South Afr. J. Chem. Eng.* **2022**, *41*, 26–33. [CrossRef]
- 19. *ASTM D 854-14*; Standard Test Method for Specific Gravity of Soil Solids. Annual Book of ASTM Standards. American Society for Testing and Materials: Philadelphia, PA, USA, 2014; Volume 04.08. Available online: www.astm.org (accessed on 1 October 2023).
- 20. Palencia, M. Surface free energy of solids by contact angle measurements. J. Sci. Technol. Appl. 2017, 2, 84. [CrossRef]
- 21. Koopal, L.K. Wetting of solid surfaces: Fundamentals and charge effects. Adv. Colloid Interface Sci. 2012, 179, 29–42. [CrossRef]
- 22. Marcotte, F.; Zaleski, S. Density contrast matters for drop fragmentation thresholds at low Ohnesorge number. *Phys. Rev. Fluids* **2019**, *4*, 103604. [CrossRef]
- 23. De Goede, T.; de Bruin, K.; Shahidzadeh, N.; Bonn, D. Droplet splashing on rough surfaces. *Phys. Rev. Fluids* **2021**, *6*, 043604. [CrossRef]
- 24. Rioboo, R.; Marengo, M.; Tropea, C. Time evolution of liquid drop impact onto solid, dry surfaces. *Exp. Fluids* **2002**, 33, 112–124. [CrossRef]

Polymers **2023**, 15, 4277 13 of 13

25. Lee, J.B.; Laan, N.; de Bruin, K.G.; Skantzaris, G.; Shahidzadeh, N.; Derome, D.; Carmeliet, J.; Bonn, D. Universal rescaling of drop impact on smooth and rough surfaces. *J. Fluid Mech.* **2016**, 786, R4. [CrossRef]

- 26. Tang, C.; Qin, M.; Weng, X.; Zhang, P.; Li, J.; Huang, Z. Dynamics of droplet impact on solid surface with different roughness. *Int. J. Multiph. Flow* **2017**, *96*, 56–69. [CrossRef]
- 27. Banks, D.; Ajawara, C.; Sanchez, R.; Surti, H.; Aguilar, G. Effects of liquid and surface characteristics on oscillation behavior of droplets upon impact. *At. Sprays* **2014**, *24*, 895–913. [CrossRef]
- 28. Bažant, Z.P.; Caner, F.C. Impact comminution of solids due to local kinetic energy of high shear strain rate: I. Continuum theory and turbulence analogy. *J. Mech. Phys. Solids* **2014**, *64*, 223–235. [CrossRef]
- 29. Bolleddula, D.A.; Berchielli, A.; Aliseda, A. Impact of a heterogeneous liquid droplet on a dry surface: Application to the pharmaceutical industry. *Adv. Colloid Interface Sci.* **2010**, *159*, 144–159. [CrossRef] [PubMed]
- 30. Wang, J.; Qian, J.; Chen, X.; Li, E.; Chen, Y. Numerical investigation of Weber number and gravity effects on fluid flow and heat transfer of successive droplets impacting liquid film. *Sci. China Technol. Sci.* **2023**, *66*, 548–559. [CrossRef]
- 31. Islamova, A.; Tkachenko, P.; Shlegel, N.; Kuznetsov, G. Effect of Liquid Properties on the Characteristics of Collisions between Droplets and Solid Particles. *Appl. Sci.* **2022**, *12*, 10747. [CrossRef]
- 32. Clanet, C.; Béguin, C.; Richard, D.; Quéré, D. Maximal deformation of an impacting drop. *J. Fluid Mech.* **2004**, *517*, 199–208. [CrossRef]
- 33. Tembely, M.; Vadillo, D.C.; Dolatabadi, A.; Soucemarianadin, A. A machine learning approach for predicting the maximum spreading factor of droplets upon impact on surfaces with various wettabilities. *Processes* **2022**, *10*, 1141. [CrossRef]
- 34. Laan, N.; de Bruin, K.G.; Bartolo, D.; Josserand, C.; Bonn, D. Maximum diameter of impacting liquid droplets. *Phys. Rev. Appl.* **2014**, *2*, 044018. [CrossRef]
- 35. Seo, J.; Lee, J.S.; Kim, H.Y.; Yoon, S.S. Empirical model for the maximum spreading diameter of low-viscosity droplets on a dry wall. *Exp. Therm. Fluid Sci.* **2015**, *61*, 121–129. [CrossRef]
- 36. Lee, J.B.; Derome, D.; Guyer, R.; Carmeliet, J. Modeling the maximum spreading of liquid droplets impacting wetting and nonwetting surfaces. *Langmuir* **2016**, 32, 1299–1308. [CrossRef]
- 37. Wildeman, S.; Visser, C.W.; Sun, C.; Lohse, D. On the spreading of impacting drops. J. Fluid Mech. 2016, 805, 636–655. [CrossRef]
- 38. Scheller, B.L.; Bousfield, D.W. Newtonian drop impact with a solid surface. AIChE J. 1995, 41, 1357–1367. [CrossRef]
- 39. Sen, S.; Vaikuntanathan, V.; Sivakumar, D. Experimental investigation of biofuel drop impact on stainless steel surface. *Exp. Therm. Fluid Sci.* **2014**, *54*, 38–46. [CrossRef]
- 40. Roisman, I.V. Inertia dominated drop collisions. II. An analytical solution of the Navier–Stokes equations for a spreading viscous film. *Phys. Fluids* **2009**, *21*, 052104. [CrossRef]
- 41. Andrade, R.; Skurtys, O.; Osorio, F. Experimental study of drop impacts and spreading on epicarps: Effect of fluid properties. *J. Food Eng.* **2012**, *109*, 430–437. [CrossRef]

Disclaimer/Publisher's Note: The statements, opinions and data contained in all publications are solely those of the individual author(s) and contributor(s) and not of MDPI and/or the editor(s). MDPI and/or the editor(s) disclaim responsibility for any injury to people or property resulting from any ideas, methods, instructions or products referred to in the content.